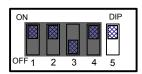
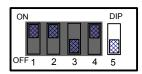
## When Track Mode is selected, Switch 5 controls the Fan run-time after the ignition is turned Off.



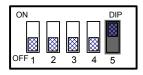
Switch 5 ON for a 17 minute run-time. (Factory Default)



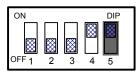
Switch 5 OFF for a 6+4 minute run-time

Switches 1, 2, 3, and 4 set the approximate temperature the fan starts running.

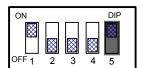
Maximum fan speed occurs at 10 degrees higher. (all Fahrenheit)



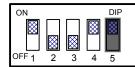
170°



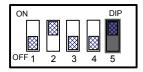
186°



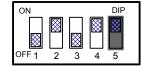
172°



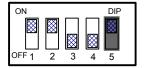
188°



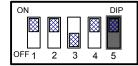
174°



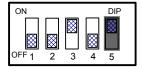
190°



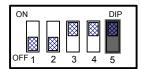
176°



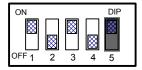
192 O (Factory Default)



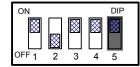
178°



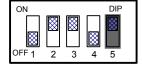
194°



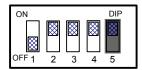
180°



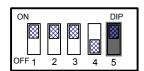
196°



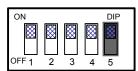
182°



198°



184°



200°